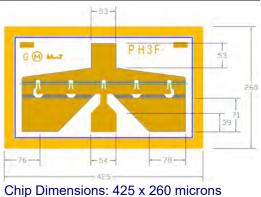




MwT-PH3F 28 GHz Medium Power AlGaAs/InGaAs pHEMT

Features:

- 24 dBm typical Output Power at 18 GHz
- 14 dB typical Small Signal Gain at 18 GHz
- 50% typical PAE at 18 GHz
- 0.25 x 300 Micron Refractory Metal/Gold Gate
- Excellent for High Gain, and High Power Added Efficiency
- Ideal for Commercial, Military, Hi-Rel Space Applications



Chip Dimensions: 425 x 260 micron Chip Thickness: 100 microns

Description:

The MwT-PH3F is a AlGaAs/InGaAs pHEMT (Pseudomorphic-High-Electron-Mobility-Transistor) device whose nominal 0.25 micron gate length and 300 micron gate width make it ideally suited for applications requiring high-gain and medium power up to 28 GHz frequency range. The device is equally effective for either wideband (e.g. 6 to 18 GHz) or narrow-band applications. The chip is produced using reliable metal systems and passivated to insure excellent reliability.

Electrical Specifications: at Ta= 25 °C

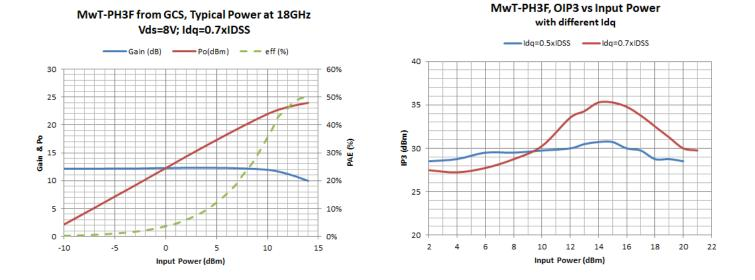
PARAMETERS & CONDITIONS	SYMBOL	FREQ	UNITS	MIN	TYP
Output Power at 1dB Compression Vds=8.0V lds=0.7xlDSS	P1dB	18 GHz	dBm		23.0
Saturated Power Vds=8.0V lds=0.7xlDSS	Psat	18 GHz	dBm		24.0
Output Third Order Intercept Point Vds=8.0V Ids=0.7xIDSS	OIP3	18 GHz	dBm		32.0
Small Signal Gain Vds=8.0V lds=0.7xlDSS	SSG	18 GHz	dB		14.0
Power Added Efficiency at P1dB Vds=8.0V lds=0.7xlDSS	PAE	18 GHz	%		50

Note: Ids should be between 40% and 80% of Idss. Currently, our data shows Ids at 70% of IDSS. Low Ids will improve efficiency, but high Ids will make Psat and IP3 better.

DC Specifications: at Ta= 25 °C

PARAMETERS & CONDITIONS	SYMBOL	UNITS	MIN	TYP	MAX	
Saturated Drain Current Vds= 3.0 V Vgs= 0.0 V	IDSS	mA	60		90	
Transconductance Vds= 2.5 V Vgs= 0.0 V	Gm	mS		100		
Pinch-off Voltage Vds= 3.0 V lds= 1.0 mA	Vp	V		-0.8	-1.0	
Gate-to-Source Breakdown Voltage lgs= -0.3 mA	BVGSO	V		-17.0		
Gate-to-Drain Breakdown Voltage lgd= -0.3 mA	BVGDO	V		-18.0		
Chip Thermal Resistance	Rth	C/W		120 290*		
* Overall Rth depends on case mounting						

28 GHz Medium Power AlGaAs/InGaAs pHEMT



	Zs		Z	Psat	
Freq (GHz)	Mag	phase	mag	phase	dBm
2	0.55	55.00	0.34	9.79	24.9
4	0.70	87.00	0.33	25.34	24.6
6	0.77	104.00	0.36	37.49	24.4
8	0.75	118.00	0.38	47.61	24.3
10	0.78	131.00	0.41	57.36	24.2
12	0.77	139.00	0.43	66.17	24.1

0.45

0.49

0.54

68.70

76.41

89.62

24.1

24.1

23.9

MwT-PH3F, Load Pull Data, Vdq=8V; Idq=0.7xIdss

The load pull data is based on nonlinear model provided by the foundry that processes the device.

146.00

151.00

153.00

0.80

0.83

0.84

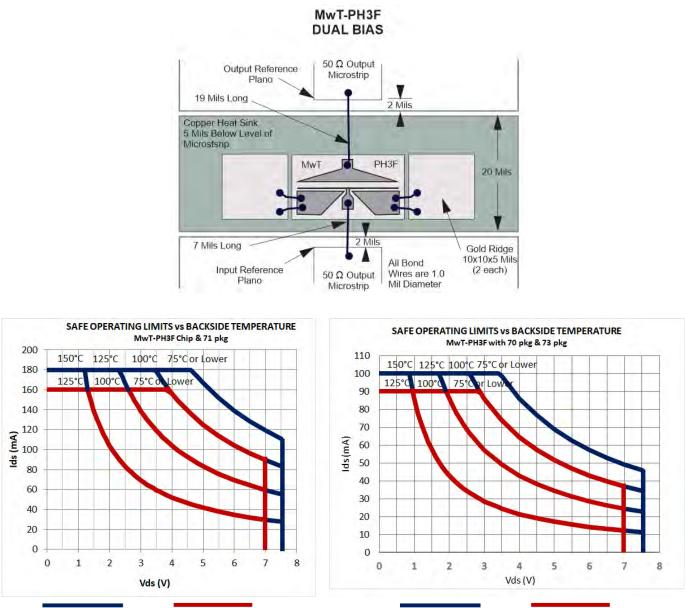
14

16

18

MwT-PH3F

28 GHz Medium Power AlGaAs/InGaAs pHEMT



Absolute Maximum

Continuous Maximum

Absolute Maximum

Continuous Maximum

	Symbol	Parameter	Units Cont Max1		Absolute Max2			
[VDS	VDS Drain to Source Volt.		7.0	7.5			
	Tch	Channel Temperature	°C	+150	+175			
	Tst Storage Temperature		°C	-65 to +150	+175			
	Pin	RF Input Power	mW	80	120			

Absolute Maximum Rating

Notes:

1. Exceeding any one of these limits in continuous operation may reduce the mean-time- to-failure below the design goal.

2. Exceeding any one of these limits may cause permanent damage.

MwT-PH3F 28 GHz Medium Power AlGaAs/InGaAs pHEMT

S-Parameters

Freq.	S	11	S	21	S	12	S	22	к	GMAX
GHz	dB	Ang (°)	dB	Ang (°)	dB	Ang (°)	dB	Ang (°)		dB
1	-0.207	-26.958	18.437	161.611	-35.811	75.975	-1.871	-8.010	0.093	27.124
2	-0.589	-51.462	17.748	145.283	-30.731	63.494	-2.232	-14.816	0.162	24.239
3	-1.052	-72.815	16.749	131.154	-28.069	54.936	-2.740	-20.416	0.216	22.409
4	-1.455	-90.734	15.682	119.517	-26.788	47.386	-3.289	-24.512	0.289	21.235
5	-1.978	-105.657	14.525	109.489	-25.985	40.663	-3.582	-28.103	0.391	20.255
6	-2.305	-116.551	13.563	102.505	-25.510	38.875	-3.766	-28.179	0.461	19.537
7	-2.564	-127.799	12.630	94.480	-25.117	35.755	-3.976	-30.652	0.531	18.874
8	-2.612	-138.786	11.783	87.029	-24.861	33.013	-4.265	-35.534	0.561	18.322
9	-2.730	-147.742	11.010	79.577	-24.842	31.599	-4.666	-37.908	0.664	17.926
10	-2.763	-157.160	10.180	73.582	-24.689	29.738	-4.854	-40.844	0.719	17.435
11	-2.897	-164.602	9.424	68.144	-24.774	29.567	-4.975	-42.937	0.824	17.099
12	-2.869	-170.932	8.798	62.626	-24.750	29.591	-5.053	-45.868	0.870	16.774
13	-2.822	-177.396	8.204	57.466	-24.713	29.727	-5.120	-49.781	0.901	16.459
14	-2.846	178.026	7.560	52.228	-24.721	31.088	-5.260	-53.563	0.990	16.141
15	-2.854	172.269	7.031	48.601	-24.737	32.183	-5.450	-55.464	1.076	14.199
16	-2.634	167.897	6.332	42.359	-24.580	34.613	-5.506	-61.495	1.055	14.017
17	-2.592	164.341	5.885	37.766	-24.373	35.833	-5.439	-65.857	1.048	13.786
18	-2.480	159.777	5.443	32.561	-24.055	39.522	-5.418	-70.660	0.995	14.749
19	-2.444	156.886	4.921	29.463	-23.900	41.464	-5.463	-74.320	1.031	13.325
20	-2.426	152.840	4.484	24.517	-23.613	42.897	-5.630	-78.993	1.068	12.452
21	-2.335	150.013	4.032	21.184	-23.258	46.457	-5.322	-83.283	0.985	13.645
22	-2.287	147.587	3.518	16.515	-22.824	46.118	-5.277	-88.436	0.966	13.171
23	-2.125	144.720	3.151	12.203	-22.251	47.678	-5.322	-95.031	0.870	12.701
24	-2.200	141.726	2.718	8.153	-21.957	47.983	-5.225	-100.633	0.918	12.337
25	-2.028	139.457	2.243	4.044	-21.202	51.531	-5.159	-105.565	0.800	11.722
26	-1.992	137.815	1.829	0.310	-20.709	49.459	-4.779	-110.553	0.712	11.269
27	-2.105	135.778	1.380	-3.350	-19.968	53.389	-4.538	-113.699	0.706	10.674
28	-1.818	134.508	0.990	-6.766	-19.487	51.132	-4.610	-120.484	0.588	10.239
29	-1.841	131.270	0.675	-10.983	-18.906	50.863	-4.339	-125.602	0.546	9.791
30	-1.716	128.616	0.274	-14.750	-18.467	50.134	-4.226	-130.296	0.484	9.370

Available Packaging: 70 Package - MwT-PH3F70 71 Package - MwT-PH3F71 73 Package - MwT-PH3F73

MwT-PH3F

28 GHz Medium Power AlGaAs/InGaAs pHEMT

Contact Information

For additional information please visit <u>www.cmlmicro.com</u> or contact a sales office.

Europe	America	Asia		
Maldon, UK	Winston-Salem, NC	Singapore		
• Tel +44 (0) 1621 875500	• Tel +1 336 744 5050	• Tel +65 6288129		
<u>sales@cmlmicro.com</u>	 <u>us.sales@cmlmicro.com</u> 	 <u>sg.sales@cmlmicro.com</u> 		

Although the information contained in this document is believed to be accurate, no responsibility is assumed by CML for its use. The product and product information is subject to change at any time without notice. CML has a policy of testing every product shipped using calibrated test equipment to ensure compliance with product specification.

© 2022 CML Microsystems Plc